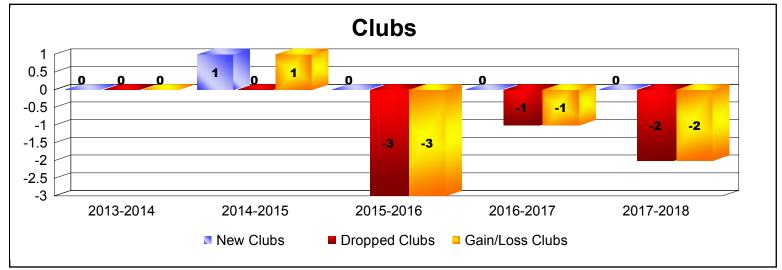
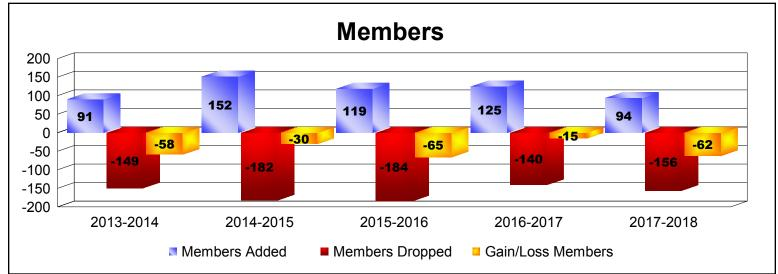
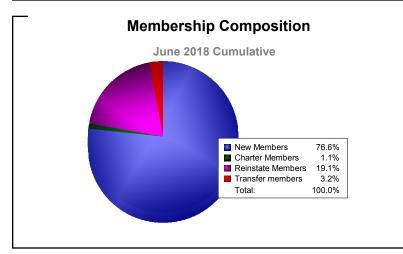
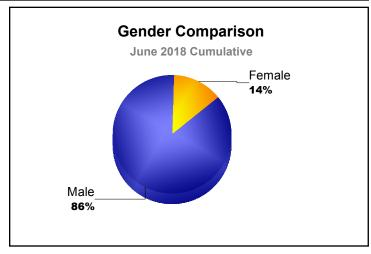
District 110AN As of June 2018 Cumulative

Year	New Clubs	Dropped Clubs	Gain/ Loss Clubs	New Members	Charter Members	Reinstate Members	Transfer Members	Total Member Added	Total Members Dropped	Gain/ Loss Members
2013-2014	0	0	0	84	0	2	5	91	-149	-58
2014-2015	1	0	1	92	24	8	28	152	-182	-30
2015-2016	0	-3	-3	107	0	7	5	119	-184	-65
2016-2017	0	-1	-1	102	1	6	16	125	-140	-15
2017-2018	0	-2	-2	72	1	18	3	94	-156	-62
Average	0	-1	-1	91	5	8	11	116	-162	-46









MBR0065 Page 1 of 1 8/27/2018 9:22:32AM